## HALF IMPERIAL GALLON GLASS BOTTLE INNER PACKAGING

# **CODE:354**

INSTRUCTIONS FOR USE
See illustrations overleaf and
on this page for:

# CODE:370 GB/2379

COMBINATION PACKAGING

#### **NOTES:**

- 1 FOLD BASE Flaps, SEAL using Two strips of 50mm Polyester Adhesive Tape in 'H' shape.
- 2 ROLL-FOLD the Buffer Partition, to form Internal Cell. TAPE and INSERT into the fibreboard box.
- 3 INSERT the BASE Buffer Pad into the bottom of box.
- 4 INSERT One Half Imperial Gallon Glass Bottle, complete with product to be shipped and with TWO Tamper-Evident Seals.
- 5 INSERT the TOP Fibreboard Closure Protection Pad.
- 6 CLOSE & SEAL the box using TWO Strips of 50mm Polyester Tape in 'H' shape.
- 7 ADD the Hazard Labels and complete the Shipping Label which must show The Proper Shipping Name and include the name of the Responsible Person at the Shippers.

Further details on request.

# AIRSEA

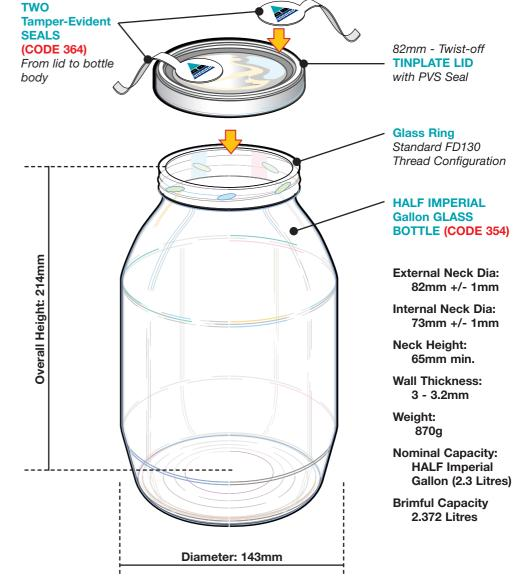
## AIR SEA CONTAINERS LTD.

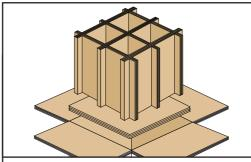
521 Cavendish Street Birkenhead, CH41 8FZ Great Britain

Tel: +44 (0) 151 653 1500 Fax: +44 (0) 151 653 1515

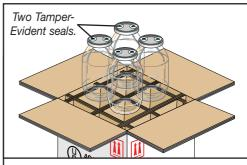
Web site: www.airseadg.com E-mail: uk@airseadg.com

## 4 x HALF IMP. GAL. GLASS BOTTLE COMBINATION PACKAGING





I FOLD BASE Flaps & SEAL. TURN Box.
INSERT Base Buffer Pad. INTERLOCK six
Buffer Partitions. INSERT into box.



2 INSERT Four Half Gallon Glass Jars complete with product and TWO Tamper-Evident seals.

3 INSERT the Top Buffer Pad. CLOSE the Top Flaps in sequence. SEAL Top Flaps using TWO Strips of 50mm Polyester Tape which must overlap box sides. COMPLETE the Shipping Label. ADD the Hazard Label.

